

CS50 Quiz Bank

Overview

Key Terms

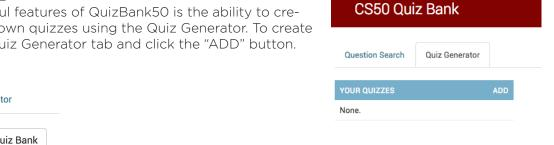
CS50 Quiz Bank is a tool for searching through computer science questions and creating quizzes. The questions are pulled from all previous CS50 quizzes held on campus at Harvard. They have been organized by topic and difficulty level.

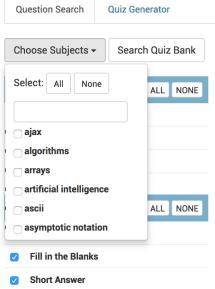
• CS50 Quiz Bank

Creating a Quiz

Step 1: Make a New Quiz

One of the most powerful features of QuizBank50 is the ability to create and download your own quizzes using the Quiz Generator. To create a new guiz, select the Quiz Generator tab and click the "ADD" button.





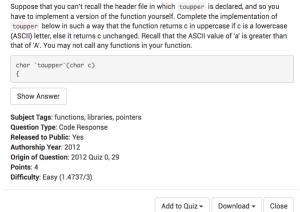
Step 2: Search Questions

Once you have created a guiz, it's now time to decide what questions to add to the quiz. Go back to the Question Search tab and choose subjects you want the questions to cover.

Question: #include



After selecting a question, you can add it to your quiz by clicking "Add to Quiz" in the problem preview window and selecting your quiz.





Step 4: Review and Download Your Quiz

After choosing your questions, return to the Quiz Generator tab to view your quiz. From here, you can reorder the questions and download both the quiz and the answer key as word documents.

© 2017 This is CS50.